MADE FOR MORE GOLF



DESIGNED FOR MORE GOLF

TUBULAR PLATE GOLF CART BATTERY

The all new GolfMaster tubular batteries are made for more rounds of golf . The innovative tubular plate technology design is far more durable and dependable than most leading Golf Cart batteries in the market. Its industry leading warranty offers added peace of mind.

The GolfMaster tubular batteries are engineered to give superior runtimes and longer service life. Its round tube design with greater surface area, maximizes active material to produce higher voltage. Specially designed PET fabric tubing provides superior strength offering improved life. Die-cast positive spine for more strength and corrosion resistance permits superior service life.

Whilst our GolfMaster conventional flat plate range continue to deliver high demands of todays Deep Cycle applications, GolfMaster tubular is a premium option for those seeking the best when it comes to service life and power.

GolfMaster tubular is also an excellent choice for other electric vehicles, be it a scissor lift or floor sweepers. GolfMaster tubular with its incomparable advantages will no doubt be the first preference.



GolfMaster Tubular

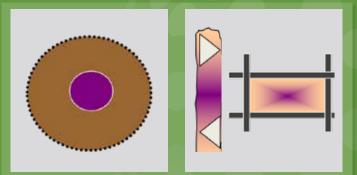
- High pressure die cast positive spine resists corrosion.
- Active material covered by PET (Polyethylene Terephthalate) fabric tubing, prevents active material shedding.
- High purity lead material for longer maintenance intervals allows lower maintenance costs.

WHAT'S GIVING YOU MORE GOLF WITH TUBULAR TECHNOLOGY



Circle is better than a Square

Golf Master's round tube has greater plate area than a conventional flat plate design. This optimises active material utilization allowing higher voltage under load.



Tubular VS Flat pasted



Exceptional Service life through Tubular plate technology

Specially designed PET fabric tubing provides superior strength. In addition this helps prevent active material shedding and plate deformation better than traditional flat plate design.

Uniform and controlled paste density all throughout the tubes significantly improve electrical capacity and life.



Advanced Technology tubular positive plate

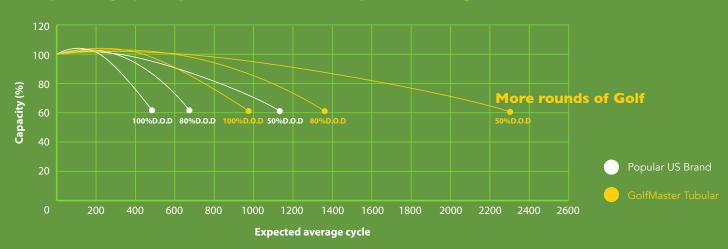
High pressure die-cast positive spine helps to deliver superior corrosion resistance, better than gravity cast flat plate design. These features help prolong battery life.



Tubular Design Overview

WHY YOU SHOULD CHOOSE TUBULAR PLATE OVER CONVENTIONAL?

Comparison graph - Cycle life in relation to depth of discharge



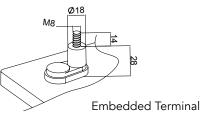
GOLF CART TUBULAR

TYPE	VOLTS	RC	CAPACITY 20HR [AH]	OVERALL DIMENSIONS (mm)				WET		
				L	W	Н	TH	WEIGHT (kg)	ASSEMBLY	WARRANTY
R105T	6	115	226	259	182	248	283	29.0	FIG. 01	18
R875T	8	75	174	259	182	248	283	30.0	FIG. 02	18
R1275T	12	70	152	328	182	262	297	41.0	FIG. 02	18

BATTERY ASSEMBLIES



BATTERY TERMINAL



CHARGING INSTRUCTIONS

SYSTEM VOLTAGE	6V	8V	12V	24V	36V	48V	
Bulk Charge	7.4	9.9	14.8	29.6	44.5	59.3	
Float Charge	6.7	9.0	13.5	27.0	40.5	54.0	
Equalize Charge	8.1	10.8	16.2	32.4	48.6	64.8	

Charger voltage settings (at 25°C). Do not install or charge batteries in a sealed or unventilated compartment. Constant under or overcharging will damage the battery and shorten its life as with any battery

CHARGING TEMPERATURE	
ADD	SUBTRACT
0.005 Volt per cell for every 1°C below 25°C	0.005 Volt per cell for every 1°C above 25°C
DISCHARGING TEMPERATURE	SELF-DISCHARGE
-20°C to +45°C. At temperatures below 0°C maintain a state of charge greater than 60%.	3.5-10% per month depending on storage temperature conditions.

MAINTENANCE TIPS

- After each use batteries should be recharged. This is a key maintenance tip and should be followed in order to maximise the service life of the battery. If feasible charging between rounds is recommended. Do not send out a cart unless the batteries are in good state of charge.
- Watering is also a very important step in maintaining a flooded lead acid battery. Check water level after each charge/cycle. Make sure that there is no overfill to avoid loss of electrolyte. Always use distilled water. Use of watering kit is recommended.
- During off-season batteries should be stored in an unheated area. Make sure the batteries are fully charged before storing. Periodic checks needs to be carried out to make sure specific gravity do not go below 1.220. Follow the preventive maintenance before putting carts back in service